L62X-A.01.15 & L62X-A.01.15 To: Lamborghini Official Service Network

Subject: Glass bonnet replacement

Date: 23rd/01/2015

Page 4



Subject

Glass engine bonnet replacement

Model

Lamborghini <u>Huracán</u>, model year <u>2015</u> sold in **Brazil**; **Canada**; **Mexico** and **USA**, included in one of the two list below:

A. Style Package cars:

ZHFLA00653	ZHFLA00693	ZHFLA00763
ZHFLA00662	ZHFLA00697	ZHFLA00772
ZHFLA00664	ZHFLA00700	ZHFLA00781
ZHFLA00667	ZHFLA00706	ZHFLA00790
ZHFLA00669	ZHFLA00714	ZHFLA00796
ZHFLA00671	ZHFLA00726	ZHFLA00810
ZHFLA00677	ZHFLA00732	ZHFLA00815
ZHFLA00681	ZHFLA00735	ZHFLA00817
ZHFLA00686	ZHFLA00738	ZHFLA00819
ZHFLA00687	ZHFLA00742	ZHFLA00820
ZHFLA00689	ZHFLA00747	
ZHFLA00691	ZHFLA00753	

B. Cars with standard bonnet:

ZHFLA00516	ZHFLA00567	ZHFLA00629
ZHFLA00517	ZHFLA00569	ZHFLA00630
ZHFLA00518	ZHFLA00571	ZHFLA00631
ZHFLA00519	ZHFLA00572	ZHFLA00632
ZHFLA00520	ZHFLA00573	ZHFLA00633
ZHFLA00521	ZHFLA00574	ZHFLA00635
ZHFLA00525	ZHFLA00578	ZHFLA00636
ZHFLA00526	ZHFLA00579	ZHFLA00640
ZHFLA00527	ZHFLA00580	ZHFLA00642
ZHFLA00528	ZHFLA00581	ZHFLA00672
ZHFLA00529	ZHFLA00582	ZHFLA00674
ZHFLA00530	ZHFLA00585	ZHFLA00679
ZHFLA00531	ZHFLA00586	ZHFLA00684
ZHFLA00541	ZHFLA00589	ZHFLA00699
ZHFLA00543	ZHFLA00591	ZHFLA00712
ZHFLA00547	ZHFLA00592	ZHFLA00715
ZHFLA00549	ZHFLA00593	ZHFLA00716
ZHFLA00550	ZHFLA00599	ZHFLA00727
ZHFLA00552	ZHFLA00601	ZHFLA00729
ZHFLA00553	ZHFLA00605	ZHFLA00739
ZHFLA00554	ZHFLA00607	ZHFLA00761
ZHFLA00555	ZHFLA00609	ZHFLA00762
ZHFLA00556	ZHFLA00610	ZHFLA00768
ZHFLA00557	ZHFLA00611	ZHFLA00780
ZHFLA00558	ZHFLA00612	ZHFLA00783
ZHFLA00559	ZHFLA00617	ZHFLA00786
ZHFLA00560	ZHFLA00618	ZHFLA00797
ZHFLA00561	ZHFLA00619	
ZHFLA00566	ZHFLA00623	

<u>Warning:</u> some vehicles included in this VIN range may not be involved, so check carefully on the Lamborghini WEB Portal (at the section named VIN Info) if the cars in your workshop or in your dealer stock are involved before performing any other operation.

Information to the field

In the course of continuous product monitoring and internal tests, Automobili Lamborghini S.p.A. has determined that, in rare cases, incorrect tensioning during the factory mounting of the rear engine bonnet safety glass can result in cracking of the rear bonnet glass.

Field solution

Replace glass bonnet.

Spare parts

The parts listed below are not orderable on the online Spare Parts catalogue; please fill in the spare parts ordering form that you can find posted with this bulletin on the same portal session, email to:

spareparts.order@lamborghini.com

Mandatory information are:

- VIN

- Glass bonnet configuration (*)

 $\ensuremath{^{(*)}}\mathbf{Check}$ in $\textcolor{red}{\mathbf{LOOM}}$ for the exact bonnet configuration.

P/N.	P/N Description	Q
4T0898825	Style Package kit: bonnet with preinstalled glass pane and grille coated in gloss black painting. For cars sold with Style Package only	1
4T0898825A	Standard glass bonnet kit: for vehicles that fit mat black coated grille.	1

Replaced parts management.

Tag the parts properly with bar code form and invoice for customs duties and **send them back** to the following address:

Automobili Lamborghini SpA Technical Support Via Modena 12 40019 S. Agata Bolognese BO - ITALY

Warranty data

Please, for reimbursement, file a warranty claim using data listed below:

A. Style package glass bonnet

Campaign Code: L62X-A.01.15

Campaign Des.: Glass bonnet replacement.

The information and procedures published below are strictly confidential and intended exclusively for authorized operators and individuals. All copyrights are the property of Automobili Lamborghini S.p.A based on copyright law. The company reserves the right to make updates and modifications. The reprinting, reproduction, forwarding to unauthorized people and/or to third parties and partial or entire translation thereof are prohibited without written authorization from Automobili Lamborghini S.p.A.

doc. nr: L/V6_M06 Rev [02]

1/4

Rev.02

L62X-A.01.15 & L62X-A.01.15 To: Lamborghini Official Service Network

Subject: Glass bonnet replacement

Date: 23rd/01/2015

Page 4

Cost code: 50

Component code: CCA0115
Trouble code: 220

Labor code: CCA0115100

Labor Time: 0,7 h

B. Mat Bonnet (Standard):
Campaign Code: L62X-A.02.15

Campaign Des.: Glass bonnet replacement.

Cost code: 50


Component code: CCA0215

Trouble code: 220

Labor code: CCA0215100

Labor Time: 0,7 h

Remember to fill all data in the section "Service and Recall Campaign" in the Warranty booklet of the vehicle as shown below.



Necessary material



Bonnet with pre-installed glass and grille (gloss or matt depending on the "Style package" presence).

Repair instructions.











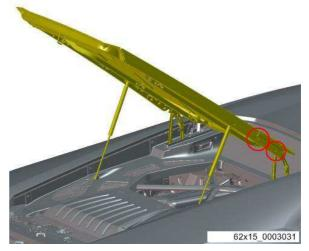


- Operation to be performed at **cold engine!**
- Place <u>one or more **support**</u> systems <u>to prevent</u> the posterior bonnet <u>from **falling**!</u>
- To perform the following procedure it <u>is necessary</u> the <u>aid of a second operator</u> to support the bonnet during disassembly!
- Release panel coated in car body color from bonnet.
 Remove the two fastening screws from front cover.
 Fastener tightening: torque 2.5 Nm.



Warning.

Operation must be performed on both sides.



Remove the 4 fixing nuts from the front cover.

Nut tightening: torque **5.5** Nm.

The information and procedures published below are strictly confidential and intended exclusively for authorized operators and individuals. All copyrights are the property of Automobili Lamborghini S.p.A based on copyright law. The company reserves the right to make updates and modifications. The reprinting, reproduction, forwarding to unauthorized people and/or to third parties and partial or entire translation thereof are prohibited without written authorization from Automobili Lamborghini S.p.A.

doc. nr: L/V6_M06 Rev [02]

L62X-A.01.15 L62X-A.01.15

To: **Lamborghini Official Service Network Subject:**

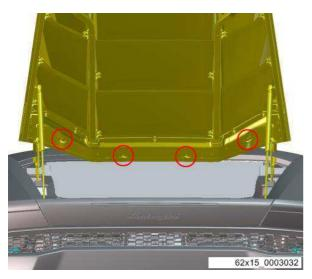
Glass bonnet replacement

23rd/01/2015

Page

Date:





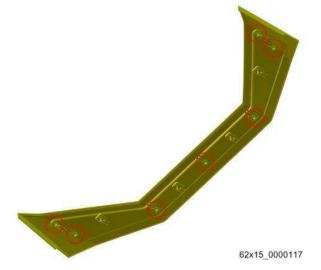
Plastic tools such as those shown in the figure should be used to avoid damaging the painting of the cover.



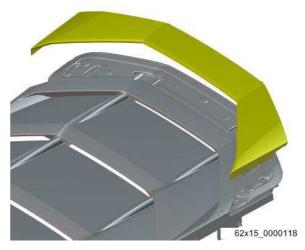
62x15_0003261

Pry the indicated fixing points and release the front cover from the bonnet.

The cover is fixed to the bonnet with 7 small elastic springs.



Remove the cover paying attention not to spoil the painting.



Release bonnet from gas springs.



Warning.

TWO operators are NEEDED for this step.

Operator 1: Hold up the bonnet in the posterior part.

Operator 2: Pry over the small spring and hence release the gas spring.

The information and procedures published below are strictly confidential and intended exclusively for authorized operators and individuals. All copyrights are the property of Automobili Lamborghini S.p.A based on copyright law. The company reserves the right to make updates and modifications. The reprinting, reproduction, forwarding to unauthorized people and/or to third parties and partial or entire translation thereof are prohibited without written authorization from Automobili Lamborghini S.p.A.

doc. nr: L/V6_M06 Rev [02]

L62X-A.01.15 & L62X-A.01.15 To: Lamborghini Official Service Network

Subject: Glass bonnet replacement

23rd/01/2015

Page

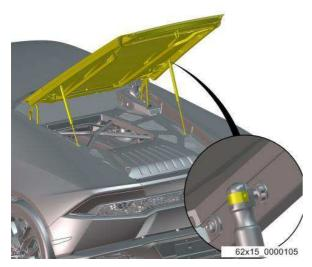




Warning.

Date:

to be performed on both sides.



3. Bonnet release from Hinges.



Warning.

Procedure to be carried out by 2 operators

Operator 1: hold up the bonnet in the posterior part.

Operator 2: remove the 2 fixing nuts that secure the bonnet to the hinge.

Nut tightening: torque 22 Nm.



Warning.

to be performed on both sides.



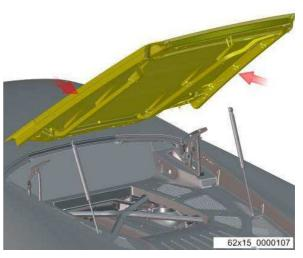
4. Bonnet removal from vehicle.



Warning.

Procedure to be carried out by 2 operators

Operators 1 and 2: While holding up the bonnet from both sides, remove it from the vehicle.



5. Reassembly the new bonnet following the disassembly instructions in reverse order.

The information and procedures published below are strictly confidential and intended exclusively for authorized operators and individuals. All copyrights are the property of Automobili Lamborghini S.p.A based on copyright law. The company reserves the right to make updates and modifications. The reprinting, reproduction, forwarding to unauthorized people and/or to third parties and partial or entire translation thereof are prohibited without written authorization from Automobili Lamborghini S.p.A.

doc. nr: L/V6_M06 Rev [02]